

*November 2004* FY2005 Report

### **Contents**

SF3 Flow Report Explanation	
Report Overview	
Report Name	4
Timing	4
Attending/Home Status	5
ODE Sample Report	
Definitions of Report Columns	7
Data Included on the SF3 Flow Report	6
Individual Student Data	ε
DA Site Sample Report	9
Recommendations	

# **SF3 Flow Report Explanation**

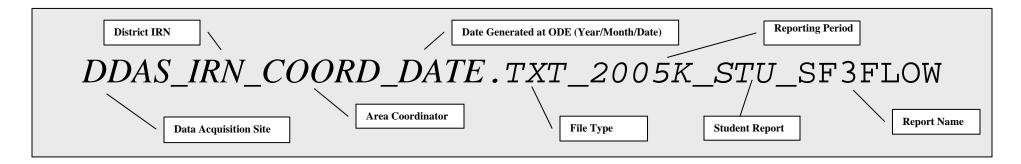
### **Report Overview**

- 1. The Ohio Department of Education (ODE) has developed a report and a comma delimited file that you can use to reconcile EMIS data with the numbers used by the Office of School Finance to generate the Current Year Formula ADM used in the SF3 to determine your state foundation monies.
- 2. Modified in Amended Substitute HB 95, the Current Year Formula ADM is no longer subject to a 3-Year Average to determine the State Foundation Monies.
- 3. When comparing this SF3 Flow Report to the actual SF-3, please review the submission dates of the reports.
  - a) The latest submission date on which the SF-3 is based is located on the second line of the SF-3.
  - b) The latest submission date on which the SF3 Flow Report is based is located in the upper right corner of each attending/home indicator/district combination.
  - c) If any submission date of the SF3 Flow Report occurred after the generation date of the SF3, there may be ADM differences on lines 1 and 2 of the SF-3. Please remember that data from other districts can affect the data that appears on the SF-3. Numbers may change as other districts submit data during each EMIS processing.
- 4. This report includes:
  - a) EMIS data reported by YOUR district on students educated by your district;
  - b) Resident students who are educated elsewhere;
  - c) EMIS data that OTHER districts have reported about students that they are educating BUT are considered legal residents of your district and for which, by law, your district is considered to be responsible to educate;

Specifics about how this works are described on page 6 of this document.

- 5. The FY2005 report is identical in format to the FY2004 report.
- 6. A brief explanation of the SF3 Flow Report, including definitions of the codes used on the report, is outlined blow.
- 7. A comma separated value (.csv) file containing individual student data has also been developed. Specific fields found in that CSV file are described on page 11 of this document. Procedures developed by the State Software Development Team (SSDT) add the student name and EMIS ID to the .csv file so that either a new .csv can be created to be imported into a spreadsheet or be used as input for a report that will list individual student data.

## **Report Name**



# **Timing**

### Reports are:

- 1. Produced for all city, exempted village and local districts.
- 2. Based on data submitted during the October K EMIS processing period.

# **Significance**

- 1. Accuracy of data is absolutely critical.
- 2. Districts should report data that accurately reflect what is occurring in a building/district.
- 3. Data are used to determine state foundation monies.

# **Attending/Home Status**

To read this report and associated student level files, it is necessary to understand this code.

- 1. The data in this field is used to determine the State foundation monies that a district receives.
- 2. This two-digit code is generated for each student at each Data Acquisition Site during the aggregation routines.
- 3. The first digit signifies where the student is being educated as shown in the table below.

Students being instructed at your district	Students receiving instruction elsewhere	Student is open enrolled into a district, is partially educated there and is sent to a third district for further education.  Student attends a JVS not in the jointure of the sending district.
1X, where X = Student Status	2X, where X = Att/Home IRN Indicator	3X, where X = Att/Home IRN Indicator 4X, where X = Att/Home IRN Indicator
reporting di 2. From the re this indicate a) Reside b) Tuitio	e relationship between the strict and the student. porting district's perspective, s whether the student is ent/non-resident n/non-tuition e/out-of-state	Attending/Home IRN Indicator  1. This element more precisely defines the type of entity identified by the Attending/Home District IRN.  2. The Attending/Home District IRN indicates  a) The district to which a student is sent or  b) A district from which a student is received

### Data Included on the SF3 Flow Report

NOTE: MR/DD students are not shown on this report. The number of MR/DD students in the current year that is greater than the number of MR/DD students in FY98, is added into the SF-3 by School Finance based on data submitted by the MR/DD's. This number can be found in the Special Education SP3 Worksheet under the Office of School Finance Web Page at http://www.ode.state.oh.us/school\_finance/mrdd/.

The attending/home statuses included on the report are defined below:

Code	es that show that you	·	SF-3 Line 1A-1D	SF-3 Adjustments	
	10	Resident Student	Reporting District	None	
	11	In-state, non-resident tuition student	Reporting District	None	
	17	Non-resident residing with grandparent (3313.64 ORC)	Reporting District	None	
	18	Non-resident senior attending (3313.64 ORC)	Reporting District	None	
	1A	Non-resident student – parent district employee (3313.64 ORC)	Reporting District	None	
	1C	Foster Care Placement (3313.64 ORC)	Reporting District	None	
	1D	Direct Pay Tuition (Parent pays)	Reporting District	None	
	1P	All placement in a licensed home, institution, group home or other licensed residential facility other than foster care (3313.64 ORC)	Reporting District	None	
	15	Non-resident – Superintendent agreement (3313.64 ORC)	Reporting District	None	
	1T	All institutional placements that are <b>not</b> court ordered or foster care	Reporting District	None	
	1W	Non – resident – Attending under Title 1 public school choice	Reporting District	None	

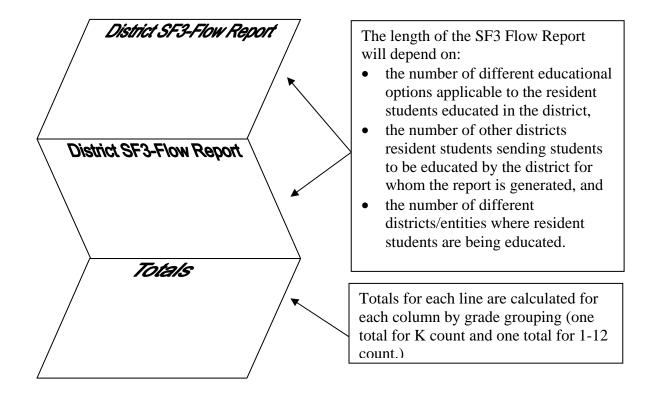
Codes that show that students are being educated somewhere other than your district

25	Post Secondary instructing student	Reporting District	Based on Post Secondary Forms
2M	Student who attends community school	Resident District	Based on data submitted on the CSADM
idents of your	tricts have reported about students that they are educating who are district AND for which by law your district is considered to be		
		SF-3 Line 1A-1D	SF-3 Adjustments
12	In-state, non-resident, vocational contract	Resident District	Based on EMIS data received from the educating district
13	In-state, non-resident, non-tuition, non-contract	Resident District	None
19	Non-resident, Open Enrollment (Regular district and JVSD)	Resident District	Based on data submitted on the SF-OE form
1B	Non-resident, Special Education program	Resident District	Based on EMIS data received from the educating district
3X	Non-resident, Open Enrollment students attending another entity as defined by the "X" which represents the attending/home indicator	Resident District	Based on data submitted on the SF-OE form
49	JVS Open enrollment students	Resident District	Based on data submitted on the SF-OE form

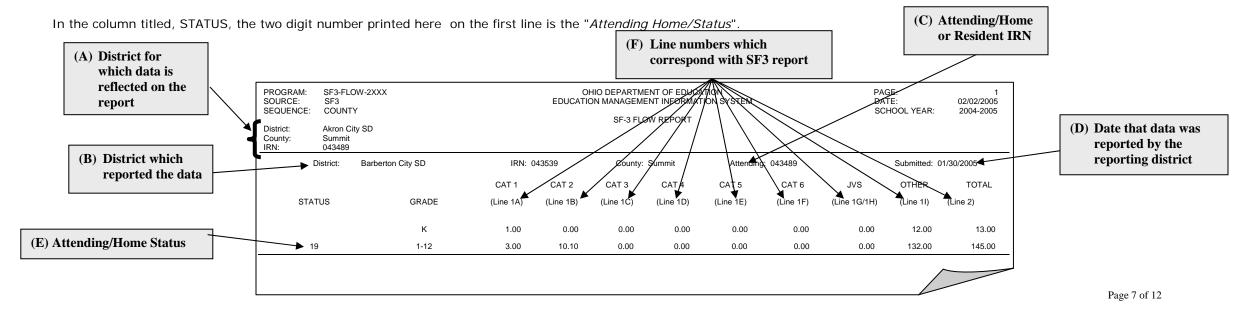
- 3. EMIS data that
  - OTHER districts have reported about students that they are educating BUT the SF3 monies are initially sent to the sending district, as follows:

		SF-3 Line 1A-1D	SF-3 Adjustments
10,11,17,18,1A,1C,1D,1P,1S,1T,1W	JVSD Students Only	Sending District	None
1H	ESC Students	Sending District	None

#### **Report Layout**



### **Definitions of Report Columns**



- (A) The IRN displayed in the heading is that of the District whose data is reflected on the report.
- (B) For each group of students on the report, the district that reported the student is listed on the first line of the group, along with its IRN and county.
- (C) The Attending/Home IRN is also listed on the first line of the group after the county.
- (D) On the far right of the first line of each group, the date that the data was submitted by the reporting district is listed. Since there may be multiple districts reporting on any given report, these dates may be different for each group of students.
- (E) The Attending/Home Status is the first column on the report. The Attending/Home Status determines which data is used to calculate the SF3 funding as follows:
  - 1. If the Status = '10', (non-JVS), '11', '17', '18', '1A', '1C', '1D', '1P', '1S', '1T', '1W', or '25', the reporting district's IRN will match the district for which the report is created.
  - 2. If the Status = '12', '13', '19', '1B', '3X', '49', or '2M', the resident IRN of the reporting district's district data will match the district for which the report is created.
  - 3. If the status = '10', '11', '17', '18', '1A', '1C', '1D', '1P', '1S', '1T', or '1W' for JVS' or '1H', the attending/home IRN of the reporting district's district data will match the district for which the report is created.
- (F) The remaining columns of the report flow from the left to the right are the same as the rows on the SF3. The SF3 line numbers are included in the column headings.

Students in Grades kindergarten through grade 12 including ungraded are included. Students reported with disability condition "11" (preschool child with disability) are excluded regardless of grade level reported.

#### Sample Report Total Page

PROGRAM: SF3-FLOW-2005K-CSV OHIO DEPARTMENT OF EDUCATION PAGE: 1
SOURCE: SF3 EDUCATION MANAGEMENT INFORMATION SYSTEM DATE: 01/06/2005

SEQUENCE: COUNTY

SCHOOL YEAR: 2004-2005

SF-3 FLOW REPORT

District: Sample Local SD County: Miscellaneous IRN: 123456

\_\_\_\_\_\_

Category 1 - Speech and Language Impairments

Category 2 - Specific Learning Disabilities, Mental Retardation, Other Health Handicapped - Minor

Category 3 - Hearing Impairments, Visual Impairments, Emotional Disturbance

Category 4 - Other Health Handicapped - Major, Orthopedic Impairments

 ${\tt Category} \ {\tt 5} \ {\tt -Multiple\ Disabilities\ (other\ than\ deaf-blind)}$ 

Category 6 - Autism, Traumatic Brain Injury, Deaf-Blindness

GROUP	(Line 1A)	(Line 1B)	(Line 1C)	(Line 1D)	(Line 1E)	(Line 1F)	(Line 1G/1H)	(Line 1I)	(Line 2)
Total K	11.00	2.00	0.00	1.00	1.00	3.00	0.00	633.00	651.00
Total 1-12	179.40	448.50	83.90	9.00	32.11	25.00	0.00	7,419.72	8,197.63
JVS-SE Jointure	0.00	0.00	0.00	0.00	0.00	0.00	14.99	0.00	14.99
JVS-SE Non-Joint	0.00	0.00	0.00	0.00	0.00	0.00	0.00	0.00	0.00
JVS - 6-12 Jointure	0.00	0.00	0.00	0.00	0.00	0.00	73.50	0.00	73.50
JVS - 6-12 Non-Joint	0.00	0.00	0.00	0.00	0.00	0.00	0.00	0.00	0.00
District Total	190.40	450.50	83.90	10.00	33.11	28.00	88.49	8,052.72	8,937.12

NOTE: The total ADM on this report may not match the total ADM found on Line 2 of the SF-3 due to the manner in which the MR/DD ADM is handled on the SF-3 and for any community school student who was not reported by their current resident district in October.

Group		Grou	up of students as defined on the SF-3					
	Total K							
	Total 1-12		Total students enrolled in grades 1-12 Do <b>not</b> attend a Joint Vocational School					
	JVS-SE Jointure	1.						
	JVS-SE Non-Joint		Total students with disabilities Attend a JVS Resident district or sending district is <b>NOT</b> part of th	e JVS jointure				
	JVS - 6-12 Joint		. Total students without disabilities . Attend a JVS . Resident district and sending district are part of the JVS jointure					
	JVS - 6-12 Non- Joint		1. Total students without disabilities 2. Attend a JVS 3. Resident district or sending district is <b>NOT</b> part of the JVS jointure					
Categories	(CZ	T 1, CA	2, CAT 3, CAT 4, CAT 5, CAT 6, JVS, OTHER,	TOTAL)				
	Category 1	Line 1A	1. Speech and Language Impairment	Disability Condition = "05"				
	Category 2	Line 1B	Mental Retardation     Specific Learning Disabilities     Other Handicapped - Minor	Disability Condition = "09" Disability Condition = "10" Disability Condition = "15"				
	Category 3 Line		1. Hearing Impairments	Disability Condition = "03"				
	Category 3	Line 1C	2. Visual Impairments 3. Emotional Disturbance	Disability Condition = "04" Disability Condition = "08"				
		Line 1C	3. Emotional Disturbance 1. Orthopedic Impairments	Disability Condition = "04"				
	Category 4		3. Emotional Disturbance	Disability Condition = "04" Disability Condition = "08" Disability Condition = "06"				
	Category 4 Category 5	Line 1D	3. Emotional Disturbance 1. Orthopedic Impairments 2. Other Health Handicapped - Major	Disability Condition = "04" Disability Condition = "08" Disability Condition = "06" Disability Condition = "14"				
	Category 4 Category 5 Category 6	Line 1D	3. Emotional Disturbance 1. Orthopedic Impairments 2. Other Health Handicapped - Major 1. Multiple Disabilities (Other than deaf-blind) 1. Deaf-blindness 2. Autism	Disability Condition = "04" Disability Condition = "08"  Disability Condition = "06" Disability Condition = "14" Disability Condition = "01"  Disability Condition = "02" Disability Condition = "12"				

#### **Individual Student Data**

- A district will have two options to view individual student data that are included on the SF3 Flow Report:
  - OPTION 1: A report that lists the students by Group
  - OPTION 2: A .csv file that contains the detail by student of the totals found on the SF3 Flow Report.
    - a) If the .csv file is imported into a spreadsheet as a comma delimited file and then sorted and subtotaled by the GROUP element, these results will match the report.
    - b) You may also run a program provided by your DA Site to read the .csv file and produce a report, which includes student names.

The fields in the report and the .csv file are as follows. (Please note that some fields described below are only on the .csv file, and not on the SF3 flow report.):

TIOC OIL CHE SES TIOW TE	,		
EMIS Id	Student Status	Category 4 ADM	Attending/Home Indicator District Name
(added by DA Site)	(not on SF3 Flow Report)	category 4 ADM	(not on SF3 Flow Report)
Student Name	Two digit Attending/Home Indicator	Category 5 ADM	Resident District Name
(added by DA Site)	(not on SF3 Flow Report)	Category 5 ADM	(not on SF3 Flow Report)
Student Percent of Time	Attending/Home Code	Category 6 ADM	Reporting District Name
(added by DA Site)	Accending/Home Code	Category & ADM	(not on SF3 Flow Report)
SID Grade Level of Student		JVS ADM	Building IRN
SID	(not on SF3 Flow Report)	UVS ADM	(not on SF3 Flow Report)
Demonstra District IDN	Cohogowy 1 ADW	Other ADM	Building Name
Reporting District IRN	Category 1 ADM	Other ADM	(not on SF3 Flow Report)
		Group	
		1. Total K	
		2. Total 1-12	Count Week Start Date
Resident District IRN	Category 2 ADM	3. JVS - SE Jointure	
		4. JVS - SE Non-Joint	(not on SF3 flow report)
		5. JVS 6-12 Jointure	
		6. JVS 6-12 Non-Joint	
Attending Home TDN	Catagory 2 ADM	CTAE FTE	
Attending Home IRN	Category 3 ADM	(not on SF3 Flow Report)	

Date: Jan 07 05 Time: 12:59 pm Sample Local SD

SF-3 Flow Report

by A/H Code, A/H IRN, Student Name Page: 1 SF3\_RPT

	Sorted by A/H Code, A/H IRN, Student Name													
EMIS ID NAME	% TIME SID	IRN	IRN	IRN	CD	i	2	3	4	5	6	JVS	OTH	GROUP
NOTE: The following students a	NOTE: The following students are in group: JVS - SE Jointure													
11111111 name	000 ZX2980345 J	JVSIRN	DISIRN	DISIRN	0							0.50		JVS - SE Jointure
11111111 name	000 ZX3043590 J	JVSIRN	DISIRN	DISIRN	0							0.80		JVS - SE Jointure
11111111 name	000 ZX6372997 J	JVSIRN	DISIRN	DISIRN	0							0.80		JVS - SE Jointure
NOTE: The following students a	re in group: JVS-6	5-12 Joi	inture											
11111111 name	100 ZX3152115 J	JVSIRN	DISIRN	DISIRN	0							0.05		JVS-6-12 Jointure
11111111 name	050 ZX3506854 J 050 ZX3301284 J 050 ZX3305201 J	JVSIRN	DISIRN	DISIRN	0							0.45		JVS-6-12 Jointure
11111111 name	050 ZX3301284 J	JVSIRN	DISIRN	DISIRN	0							0.50		JVS-6-12 Jointure
111111111 name	050 ZX3305201 J	JVSIRN	DISIRN	DISIRN	0							0.50		JVS-6-12 Jointure
NOTE: The following students a	re in group: Total	L K												
11111111 name	050 ZX2291971 D	DISIRN	DISIRN	DISIRN	0 1	.00								Total K
11111111 name	050 ZX2291971 D 050 ZX2294198 D	DISIRN	DISIRN	DISIRN	0 1	.00								Total K
11111111 name	050 ZX2295236 D	DISIRN	DISIRN	DISIRN	0 1	1.00								Total K
NOTE: The following students a	re in group: Total	L 1-12												
11111111 name	100 ZX1828628 D	DISIRN	DISIRN	DISIRN	0 1	.00								Total 1-12
11111111 name	100 ZX1849528 D 000 ZX2012712 D	DISIRN	DISIRN	DISIRN	0 1	.00								Total 1-12
11111111 name	000 ZX2012712 D	DISIRN	DISIRN	DISIRN	0 1	.00								Total 1-12
	089 ZX3720674 E						0.11							Total 1-12
11111111 name	089 ZX3961268 E						0.11							Total 1-12
11111111 name	078 ZX3801218 E	ESCIRN	DISIRN	DISIRN	0			0.2	2					Total 1-12
11111111 name	078 ZX3889310 E 050 ZX2432389 D	ESCIRN	DISIRN	DISIRN	0			0.2	2					Total 1-12
11111111 name	050 ZX2432389 D	DISIRN	DISIRN	ESCIRN	4			0.5	0					Total 1-12
records cut														
111111111 name	044 ZX1848120 E 000 ZX1958727 E 000 ZX2375255 E	DISIRN	DISIRN	ESCIRN	4					0.44				Total 1-12
111111111 name	UUU ZX1958727 E	ESCIRN	DISIRN	DISIRN	U					0.99				Total 1-12
111111111 name	000 ZX2375255 E	SCIRN	DISIRN	DISIRN	U						0.45			Total 1-12
111111111 name	100 ZX3637821 D	DISIRN	DISIRN								T.00			Total 1-12
11111111 name	007 ZX2387710 D	DISTRN	DISIKN	DISIRN										' Total 1-12
11111111 name	088 ZX3487684 D	JISIKN	DISTKN	063313	כ								U.12	? Total 1-12

Funding Category Key:

CAT1	Speech and Language Impairments	CAT5	Multiple Disabilities (other than deaf-blind)
CAT2	Specific Learning disabilities Mental Retardation Other Health Handicapped – Minor	CAT6	Autism Traumatic Brain Injury Deaf-Blindness
CAT3	Hearing Impairments Visual Impairments Emotional Disturbance	JVS	JVSD JVSD Sped Ed
CAT4	Other Health Handicapped – Major Orthopedic Impairments	ОТН	Other

### Recommendations

- 1. First review the SF3 Flow Report, comparing it to FY2004 data.
- 2. If there are significant discrepancies in any district or attending/home status combinations, then use the report by student to look further.
- 3. The emphasis for resolving potential discrepancies should be placed on any student whose ADM fields are less than 1.0 (.5 for kindergarten students).
- A. This can be accomplished by sorting the spreadsheet by (please remember that the three year Average Daily Membership (ADM) averaging is not longer used, so the funding impact for every student is greater than it has been for many years).
  - 1. Various ADM fields
  - 2. Grade Level
  - 3. Student Identification (SID) number

#### **Some Cautions:**

- 1. All ADM fields for a student will be zero if the Building Record where the student is attending for October has not been submitted.
- 2. All students whose data caused a fatal error during the aggregation process are not included in these reports. These are listed on reports provided by the Data Acquisition Site at the time of the aggregation. These include students with invalid SID's and students who shared the same Student ID within the same district.
- 3. When the reporting district is not your own, the data from these districts were used in the calculation of that student's ADM.
- 4. Count Week Start Date may help resolve situations where students moved from one district to another during October.